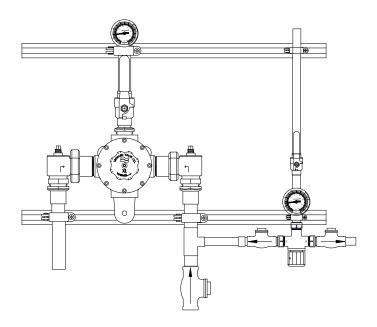


# Thermostatic MIXING VALVE



Valve assembly is certified to meet Low-Lead requirements of wetted surface area containing less than 0.25% lead by weight. All other fittings and components, the sum total of which comprise the wetted surface of this product contains less than one quarter of one percent of lead by weight.

\*\*NOTE: For temperatures outside of this valve's stated range, please see our line of bi-metal valves.

Engineer's Approval	Job #
	Arch/Eng.
	Contractor

© 2018 Leonard Valve Company Printed in USA

# ECO-MIX TM

# **XL-150-LF-DT-RF-R34**

## **Exposed Assemblies**

#### XL-150-LF-DT-RF-R34

1 1/4" inlets and 1 1/2" outlet

- Group / Individual Shower Control Unit
- Thermostatic water mixing valve, 3 GPM (11.4 l/min) minimum flow capacity
- 1-1/4" inlets, 1-1/2" outlet (32mm x 38 mm)
- Copper encapsulated thermostatic assembly with Teflon coated shuttle
- Adjustable high temperature limit stop\* set for 120°F (49°C)
- Temperature adjustment range, 95-135°F (35-57°C) \*\*
- Combination checkstops, unions, strainers on inlets wall support, cast lever handle
- · Outlet ball valve with thermometer
- 1" Return loop with thermometer
- Ball valve
- 125 PSI (8.6 BAR) maximum operating pressure
- 3/4" Leonard ARV automatic return valve, (return limiter)
- · Check valves on either side of ARV
- Complete unit mounted on heavy duty strut, for ease of installation
- · Valve assembly rough bronze finish
- · Factory assembled and tested
- See Flow Capacity Chart reverse side

#### **OPTIONS:**

\_\_\_\_RP1- Return piping 1", ARV replaced by 1" circuit setter

Valve is ASSE 1017 certified



#### Valve is CUPC certified



**WARNING:** This product can expose you to chemicals including lead, which is known to the State of California to cause cancer. For more information, go to www.P65Warnings.Ca.gov

Note: Leonard Valve Company reserves the right of product, or design modifications without notice or obligation.



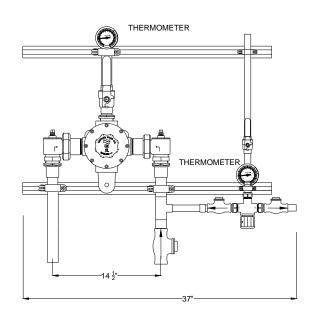
1360 Elmwood Avenue, Cranston, RI 02910 USA Phone: 401.461.1200 Fax: 401.941.5310

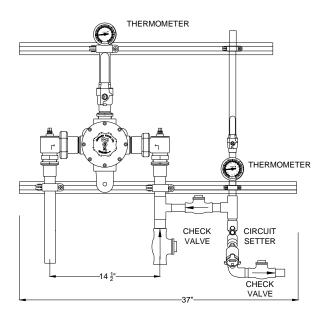
Email: info@leonardvalve.com

Web Site: http://www.leonardvalve.com

## **XL-150-LF-DT-RF-R34**

### XL-150-LF-DT-RF-R1





VALVE	PRESSURE DROP											
	MIN <sup>+</sup> FLOW	5	10	15	20	25	30	35	40	45	50	PSI
		0.3	0.7	1	1.4	1.7	2.1	2.4	2.8	3.1	3.4	BAR
XL-150	3	44	61	74	86	95	103	110	117	124	130	GPM
	11.4	167	231	280	326	360	390	416	443	469	492	I/min



1360 Elmwood Avenue, Cranston, RI 02910 USA Phone: 401.461.1200 Fax: 401.941.5310

Email: <a href="mailto:info@leonardvalve.com">info@leonardvalve.com</a>
Web Site: <a href="mailto:http://www.leonardvalve.com">http://www.leonardvalve.com</a>